HIGHER EDUCATION:

Oklahoma's Road to Jobs and Prosperity



Chancellor Glen D. Johnson

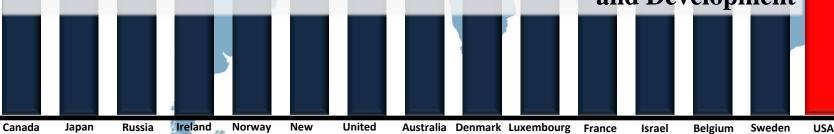
March 10, 2015

"Over the Last Two Decades, the United States has

"Over the Last Two Decades, the United States has declined in Degree Completion From 1st in the World to 16th in the World"

Organization for Economic Cooperation

Organization for Economic Cooperation and Development



Zealand

Kingdom

Korea

Nationally, more than one-quarter (29.6 percent) of adults 25 and older have a bachelor's degree or more.

compared to Oklahoma at 23.8 percent.

COMPLETE COLLEGE

AMIERICA

Year 1 - The number of degrees and certificates awarded exceeded the annual goal, increasing by 2,945 additional degrees and certificates.

Year 2 - The number of degrees and certificates awarded again exceeded the annual goal, increasing by 3,577 additional degrees and certificates. 2,945

1,700

1,700

3,577

30,500

2011

2012

2013

2023

4

Degrees Conferred at Public Institutions in STEM

Five Year Trend by Field of Study

						One Year	Five Year
Field of Study	2009-10	2010-11	2011-12	2012-13	2013-14	Difference	Difference
AGRICULTURE	365	372	442	421	510	21.1%	39.7%
NATURAL RESOURCES	71	81	92	100	103	3.0%	45.1%
COMPUTER & INFO SCIENCE	429	540	786	763	833	9.2%	94.2%
ENGINEERING	1,171	1,197	1,349	1,418	1,405	-0.9%	20.0%
ENGINEERING TECHNOLOGY	746	789	811	917	923	0.7%	23.7%
FOODS & NUTRITION	148	128	156	158	141	-10.8%	-4.7%
BIOLOGICAL & BIOMEDICAL	994	1,034	1,066	1,029	1,094	6.3%	10.1%
MATHEMATICS	151	199	214	235	252	7.2%	66.9%
MULTI/INTERDISCIPLINARY STUDIES	67	89	94	69	58	-15.9%	-13.4%
PHYSICAL SCIENCES	472	470	531	574	533	-7.1%	12.9%
SCIENCE TECHNOLOGIES / TECHNICIANS	2	3	1	0	0	0.0%	-100.0%
PROTECTIVE SERVICES	27	30	61	46	85	84.8%	214.8%
AERONAUTICS/AEROSPACE SCI & TECH.	95	112	106	101	113	11.9%	18.9%
HEALTH PROFESSIONS	38	34	49	44	52	18.2%	36.8%
ACTUARIAL SCIENCE	3	10	6	12	14	16.7%	366.7%
Totals	4,779	5,088	5,764	5,887	6,116	3.9%	28.0%



Oklahoma Works



JOB OPENINGS BY OCCUPATION AND EDUCATION LEVEL (IN THOUSANDS)

OCCUPATION	Less than high school	High school diploma	Some college/ no degree	Associate's degree	Bachelor's degree	Master's degree or better	
Managerial and Professional Office	3	19	27	10	40	16	
STEM	1	2	5	2	9	3	
Social Sciences	٥	67% of	all iobs o	reated in	1	1	
Community Services and Arts	67% of all jobs created in Oklahoma by 2020 will require some college, a long-term certificate or a college degree. 37% of all jobs created in						
Education							
Healthcare Professional and Technical							
Healthcare Support	Oklahoma by 2020 will require						
Food and Personal Services	an associate's degree, bachelor's degree or higher.						
Sales and Office Support	8	51	57	15	31	5	•
Blue Collar	24	69	36	10	10	1	
TOTAL	58	193	170	62	135	51	





Percent of Oklahoma Residents
Who Graduate with a
Bachelor's Degree Remain
In the State and
are Employed In the
State One Year After
Graduation

85% Remain in the State

Students Who Learn Here, Earn Here

ENTERPRISING STATES 2014

Nationally, Oklahoma is Ranked:

- 5th in College Affordability
- 17th in STEM Job Growth

STUDENT DEBT REPORT



In 2013, 47 percent of Oklahoma graduates, graduated without any student loan debt.

Oklahoma's State System Schools are 33% below the national average in student debt.

Oklahoma is Ranked 5th in the Nation with the lowest amount of student debt.

Average Student Debt
Oklahoma \$19,032
National \$28,400

Forbes

The Best and Worst States for Recent Grads Since the Recession

Forbes lists Oklahoma as 2nd in the Nation. ...tuition increases have been marginal, household income has grown, and unemployment has remained low.

HIGH





A new University of Oklahoma study released to workers with at least

- From 2000-2013, real earning in the US grew by \$1 Trillion among workers with at least some college.
- 93.1 percent of the earnings growth came from workers with a college degree

Source: Dr. Robert Dauffenbach, Center for Economic Management Research, University of Oklahoma



Percent of 254 years of age population with bachelors or higher degree

esearch at OU's Price College of Business. and director for the Center for Economic Also from 2000 to 2013, real earnings fell by about \$250 billion for high school graduates and people without high school diplomas, resulting in a net \$750 billion real earnings gain to the overall economy. The study found that Oklahoma lags significantly behind the rest of the nation in the percentage of adults with at least a bachelor's degree at 23.8 percent, compared with the national average of 28.6 percent.

The study calls for public policy makers to pay closer attention to the importance of higher education for economic development as states compete for jobs and employers, Dauffenbach said.

"I think the ability of states to have a college-educated knowledge based workforce is going to be one of the principal foci of econom development," Dauffenbach said.

Source: March 21, 2014, The Oklahoman


HIGHER EDUCATION REPORTS



OETA and the University of Oklahoma Public Opinion Learning Laboratory Survey Higher Education ties with the Oklahoma National Guard as the #1 Top Valued Service in Oklahoma.

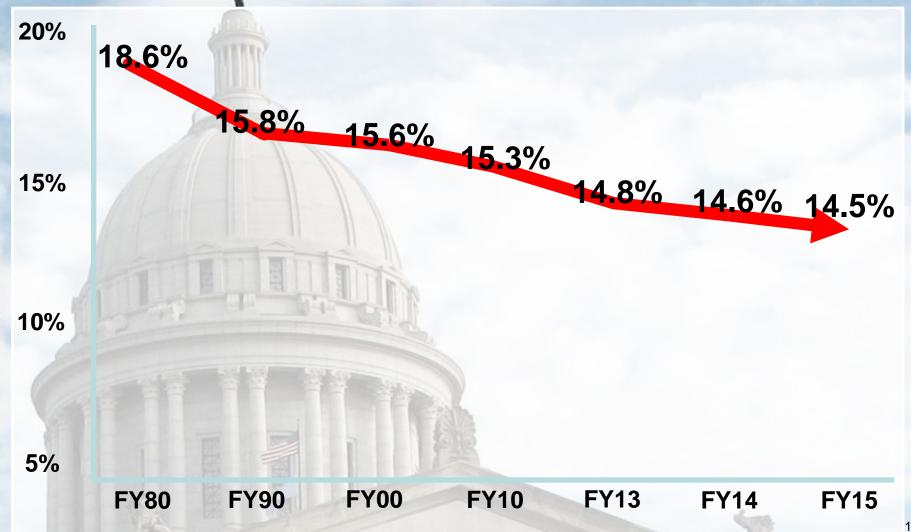


SYSTEM OVERVIEW

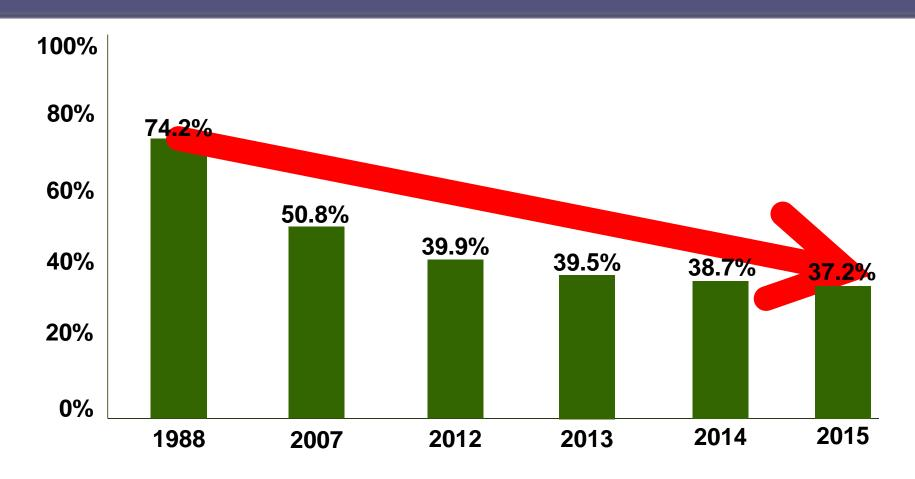


6% Reduction over a 8-Year Cycle

Higher Education's Percent of Oklahoma Total State Appropriations



State Appropriations as a percent of Total Higher Education Budget



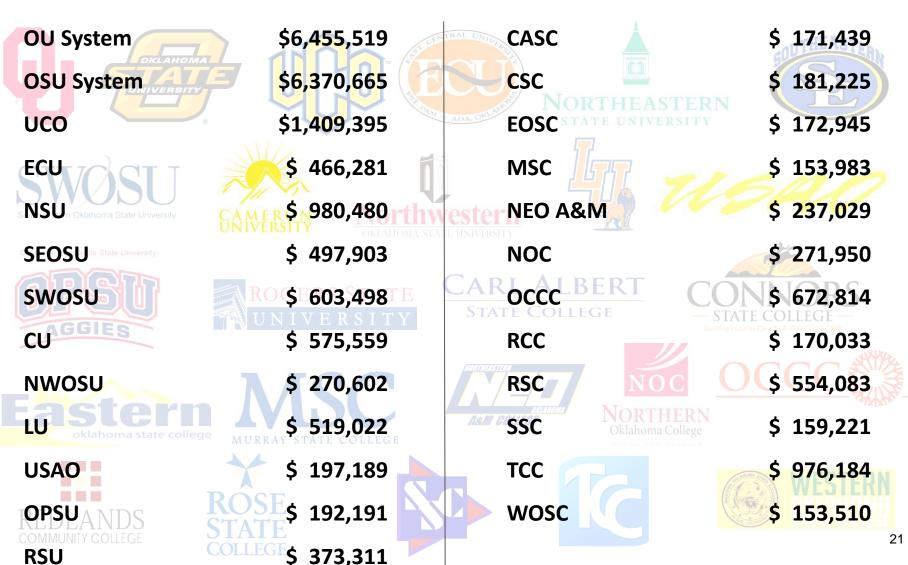
Budget Reduction

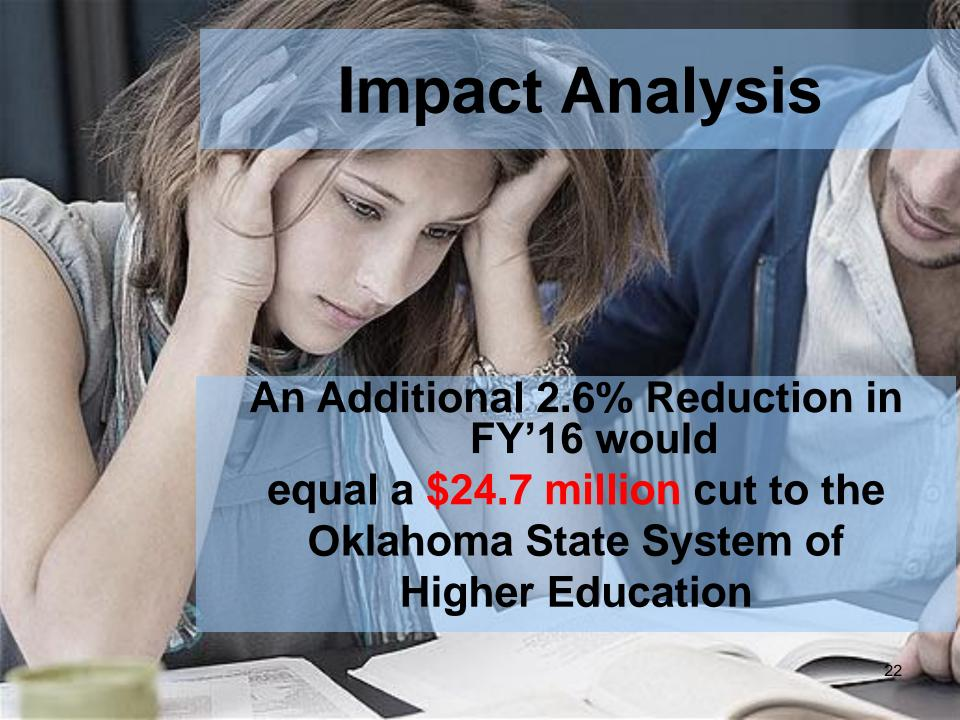
Budget Reduction		Budget Reduction Holding Debt Service Harmless		
I.	2.5%	=	2.6%	
II.	5.0%	=	5.3%	
III.	7.5%	=	7.9%	

Scenario I.

FY2016 B U D G E T CUTS AT 2.6%

What It Means To Your Institution







<u>Institutions and Constituent Agencies = -\$23.2 million</u>

- \$10.2 million reduction in Academic Programs including:
 - Elimination of 102 academic courses
 - Faculty reduction of 79.5 FTE (Minimum)
- \$9.1 million reduction in Institutional Operations and Student Services
 - Staff reduction of 55.0 FTE (Minimum)
- \$1.7 million reduction in Complete College America and STEM Initiatives (Reduction of STEM graduates and other high demand degrees.)
- \$1 million reduction in Scholarships
- \$900,000 in Technology and Deferred Maintenance



Financial Aid Programs = -\$1.0 million Across-the-Board Reductions

- Academic Scholars
 (Cut = \$220,074 negatively impacting 61 scholarship recipients.)
- Concurrent Enrollment
 (Cut = \$91,480 negatively impacting 209 students.)
- National Guard Tuition Waiver
 (Cut = \$50,540 negatively impacting 2,067 guard members receiving the waiver.)
- Oklahoma Tuition Aid Grant (Cut = \$505,066 – negatively impacting 505 grant recipients.)
- Oklahoma Tuition Equalization Grant (Cut = \$90,014 – negatively impacting 45 grant recipients.)

^{*}Excludes Oklahoma's Promise Scholarships



Governance, Special Programs and Shared Services = -\$500,000

- STEM Summer Academies on college and university campuses
- Student Preparation
- EPSCoR
- Library Databases
- System Legal Services

Scenario II.

FY2016 B U D G E T CUTS AT 5.3%

What It Means To Your Institution

OU System	\$12,911,038	CASC	\$ 342,878
OSU System	\$ <mark>12,741,330</mark>	CSC PROPERTY AST	\$ 362,451
UCO	\$ 2, <mark>818</mark> ,790	EOSC STATE UNIVERS	\$ 345,889
ECU 7	\$ 932,562	MSC III	\$ 307,967
s NSUn Oklahoma State University	\$ 1,960,960	ester NEO A&M	\$ 474,058
SEOSU TO State University	\$ 995,806	NOC	\$ 543,900
SWOSU	R\$ 1,206,997 E	CAR COLLEGE	\$ 1,345,628
CUAGGIES	\$ 1,151,119	RCC	\$ 340,067
NWOSU	\$ 541,204	RSC NOC	\$ 1,108,166
FLUSTEI Oklahoma state coll	\$ 1,038,044	ARM CUSSE NORTHE Oklahoma Col	RN \$ 318,442
USAO	\$ 394,378	TCC	\$ 1,952,369
IOPSUANDS	ROS\$ 384,381	wosc	\$ 307,020
COMMUNITY COLLEGE RSU	COLLES 746,623		27





<u>Institutions and Constituent Agencies = -\$46.3 million</u>

- \$20.4 million reduction in Academic Programs including:
 - Elimination of 204 academic courses
 - Faculty reduction of 161.5 FTE (Minimum)
- \$18.7 million reduction in Institutional Operations and Student Services
 - Staff reduction of 114.5 FTE (Minimum)
- \$2.3 million reduction in Complete College
 America and STEM Initiatives (Reduction of STEM graduates and other high demand degrees.)
- \$1.8 million reduction in Scholarships
- \$1.5 million in Technology and Deferred Maintenance



Financial Aid Programs = -\$2 million Across-the-Board Reductions

- Academic Scholars
 (Cut = \$440,148 negatively impacting 122 scholarship recipients.)
- Concurrent Enrollment
 (Cut = \$182,965 negatively impacting 419 students.)
- National Guard Tuition Waiver
 (Cut = \$101,081 negatively impacting 2,067 guard members receiving the waiver.)
- Oklahoma Tuition Aid Grant
 (Cut = \$1,010,132m negatively impacting 1,010 grant recipients.)
- Oklahoma Tuition Equalization Grant (Cut = \$180,028 – negatively impacting 90 grant recipients.)

*Excludes Oklahoma's Promise Scholarships



Governance, Special Programs and Shared Services = -\$1 million

- STEM Summer Academies on college and university campuses.
- Student Preparation
- EPSCoR
- Library Databases
- System Legal Services

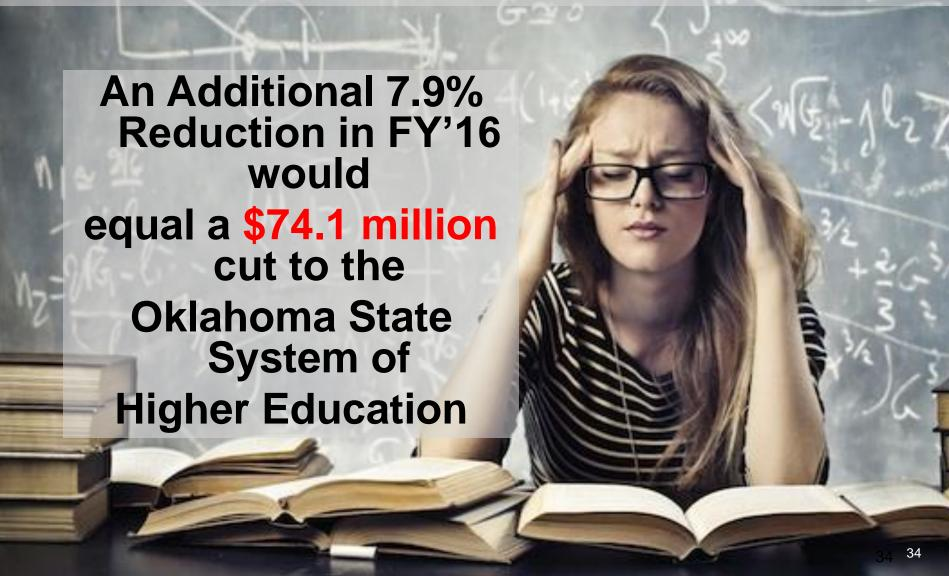
Scenario III.

2016 B U D G E T CUTS AT 7.9%

What It Means To Your Institution

OU System	\$19, <mark>366,557</mark>	CASC	\$ 514,318
OSU System	\$19, <mark>111,995</mark>	csc	\$ 543,676
UCO	\$ 4,228,185	EOSC STATE UNIVERS	\$ 518,834
ECU 7 CT T	\$ 1,398,844	MSC TITT	\$ 461,950
SINSUn Oklahoma State University	\$ 2,941,439 The	ester NEO A&M	\$ 711,087
SEOSU le State University	\$ 1,493,709	NOC	\$ 815,849
swosu	R\$ 1,810,495 E	CAR COLLEGE	\$ 2,018,443
CUAGGIES	\$ 1,726,678	RCC	STATE COLLEGE Building Futures One At A Time Since 1908 \$ 510,100
NWOSU	\$ 811,806	RSC NO	\$ 1,662,250
Easter oklahoma state col	\$ 1,557,066	AAM COSSC NORTH Oklahoma Co	ERN \$ 477,663
USAO	\$ 591,567	TCC TCC	\$ 2,928,553
OPSUANDS	ROS\$ 576,572	wosc	\$ 460,530
COMMUNITY COLLEGE	STATE COLLEGE 1 110 024		33
RSU	COLLE \$ 1,119,934		





<u>Institutions and Constituent Agencies = -\$69.5 million</u>

- \$26.7 million reduction in Academic Programs including:
 - Elimination of 305 academic courses
 - Faculty reduction of 202.5 FTE (Minimum)
- \$29.4 million reduction in Institutional Operations and Student Services
 - Staff reduction of 165.5 FTE (Minimum)
- \$3.5 million reduction in Complete College America and STEM Initiatives. (Reduction of STEM graduates and other high demand degrees.)
- \$2.2 million reduction in Scholarships
- \$2.0 in Technology and Deferred Maintenance



Financial Aid Programs = -\$3 million Across-the-Board Reductions

- Academic Scholars
 (Cut = \$660,222 negatively impacting 183 scholarship recipients.)
- Concurrent Enrollment
 (Cut = \$274.447 negatively impacting 626 students.)
- National Guard Tuition Waiver
 (Cut = \$151,621 negatively impacting 2,067 guard members receiving the waivers.)
- Oklahoma Tuition Aid Grant
 (Cut = \$1.5m negatively impacting 1,515 grant recipients.)
- Oklahoma Tuition Equalization Grant (Cut = \$270,042 – negatively impacting 135 grant recipients.)

*Excludes Oklahoma's Promise Scholarships



Governance, Special Programs and Shared Services = -\$1.5 million

- STEM Summer Academies on college and university campuses.
- Student Preparation
- EPSCoR
- Library Databases
- System Legal Services





Higher Education Reserve Funds

- 1. Our Public system of Higher Education's Accrediting body, the Higher Learning Commission, requires each institution to maintain sufficient reserves to sustain and properly fund campus academic programs.
- 2. The overwhelming majority of encumbered expenditures includes:
 - Long-term Building Commitments/Debt Service
 - Safety and Security initiatives
 - Technology Enhancements
- 3. The State Regents policy requires 8.3% of Campus funds placed in reserve for unanticipated expenditures due to emergencies:
 - 2013 Tornado Damage at Redlands Community College and Oklahoma City Community College
 - 2007 Flood Damage at Northeastern Oklahoma A&M College
 - Fire Damage at Oklahoma City Community College

The State system of Higher Education is currently \$28.5 million below minimum reserve requirements.

