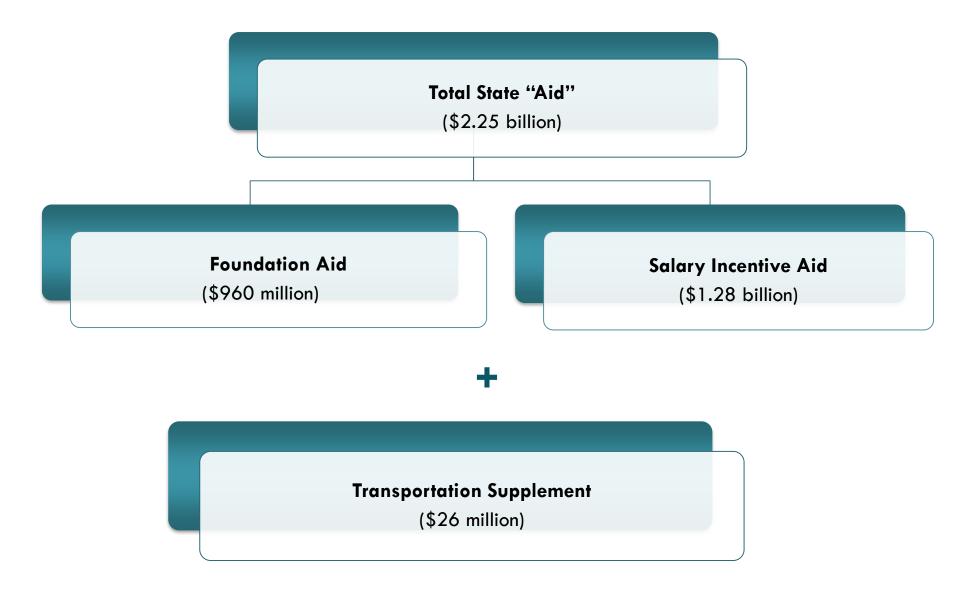


# **Oklahoma Education Funding**



## **Oklahoma's Funding Formula**





B17004WX (W=WITHOUT) OKLAHOMA STATE DEPARTMENT OF EDUCATION	06/10/2019
STATE AID ALLOCATION 2018-2019 TENTATIVE FINAL STATE ALLOCATION	
STATE TOTALS	
FOUNDATION AID:	
FOUNDATION WEIGHTED ADM (1,164,306.02) X FOUNDATION AID FACTOR (\$1,756.76) =	\$2,045,406,243.76
LESS CHARGEABLES: AD VALOREM CHARGEABLE \$563,752,166 COUNTY 4 MILL LEVY (0.75000) X (\$141,095,556) 105,821,667 SCHOOL LAND EARNINGS 103,430,613 GROSS PRODUCTION 81,554,526 MOTOR VEHICLE 245,031,149 REA TAX 41,099,040 TOTAL CHARGEABLES	.00 .00 .00 .00
NET FOUNDATION AID (ZERO IF LESS THAN ZERO)	\$962,799,560.00
TRANSPORTATION: REGULAR A.D.H.(402,662.00) X PER CAPITA (\$0.00) X TRANSPORTATION FACTOR (1.39) =	25,949,072.00
SALARY INCENTIVE AID: 1: INC. AID GUARANTEE FACTOR (83.95) X INC. WEIGHTED ADM (1,164,306.02) = \$97,743,490.3 2: ADJUSTED DISTRICT VALUATION (\$34,838,620,104) / 1000 = <u>34,838,620.1</u> 3: #1 - #2 = \$64,170,236.0 4: #3 X INCENTIVE MILLS (00.0) =	040
BASIC FORMULA	\$2,272,153,355.00
SUPPLEMENT	<u>40,471.00</u> \$2,272,193,826.00
CLASS SIZE GRADE LEVEL WEIGHTED PENALTY (0.00)	.00 .00 .00
Graduation Part-Time Students AMOUNT = <u>41,057</u>	.00
TOTAL NET STATE AID	\$2,271,843,526.00



B17004WX (W=WITHOUT) OKLAHOMA STATE DEPARTMENT OF EDUCATION

06/10/2019


STATE AID ALLOCATION 2018-2019 TENTATIVE FINAL STATE ALLOCATION

STATE TOTALS FOUNDATION AID: FOUNDATION WEIGHTED ADM (1,164,306.02) X FOUNDATION AID FACTOR (\$1,756.76) =\$2,045,406,243.76 LESS CHARGEABLES: AD VALOREM CHARGEABLE \$563,752,166.87 COUNTY 4 MILL LEVY (0.75000) X (\$141,095,556) 105,821,667.00 SCHOOL LAND EARNINGS 103,430,613.00 GROSS PRODUCTION 81,554,526.00 MOTOR VEHICLE 245,031,149.00 REA TAX 41,099,040.00 1,140,689,161.87 TOTAL CHARGEABLES NET FOUNDATION AID (ZERO IF LESS THAN ZERO) \$962,799,560.00 TRANSPORTATION: REGULAR A.D.H. (402,662.00) X PER CAPITA (\$0.00) X 25,949,072.00 TRANSPORTATION FACTOR (1.39) =SALARY INCENTIVE AID: 1: INC. AID GUARANTEE FACTOR (83.95) X INC. WEIGHTED ADM (1, 164, 306.02) = \$97, 743, 490.37902: ADJUSTED DISTRICT VALUATION (\$34,838,620,104) / 1000 = 34,838,620.1040 3: #1 - #2 = \$64,170,236.0810 4: #3 X INCENTIVE MILLS (00.0) = 1,283,404,723.00 BASIC FORMULA \$2,272,153,355.00 SUPPLEMENT 40,471.00 \$2,272,193,826.00 BASIC STATE AID (BASIC FORMULA + SUPPLEMENT) X PRORATE FACTOR (1.000000) \$2,272,193,826.00 OCAS NONCOMPLIANCE PENALTY \$0.00 CLASS SIZE GRADE LEVEL WEIGHTED PENALTY (0.00) X \$3,435.76 = CLASS SIZE PENALTY AMOUNT 0.00 PENALTY FOR PER PUPIL REVENUE IN EXCESS 150% 250,567.00 108,539.00 ADMINISTRATIVE COSTS PENALTY 322,004.00 ADJUSTMENTS DUE TO ADDITIONS AND REDUCTIONS 150,395.00 203,860.00 GENERAL FUND BALANCE PENALTY 391,357.00 TOTAL ADDITIONS/REDUCTIONS STUDENTS ENROLLED PURSUANT TO 70 O.S. 11-103.6 Graduation Part-Time Students AMOUNT = 41,057.00 TOTAL NET STATE AID \$2,271,843,526.00



## **Calculating Foundation Aid**

### Step 1: District need





 Oklahoma calculates how much a school district needs to operate based primarily on student characteristics

- The amount of money calculated hinges on two numbers:
  - Aid factor (\$ per student, set by legislature)
  - Weighted enrollment

## **District need**



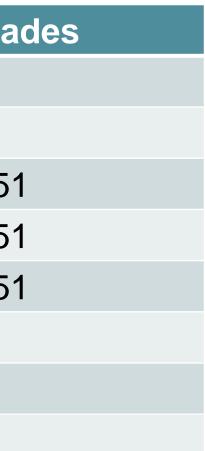


•	Oklahoma	weights for	-
---	----------	-------------	---

- Grade level
- Special education
- Bilingual
- Gifted
- Economic disadvantage
- (Small/sparse schools)
- ((Teacher index))

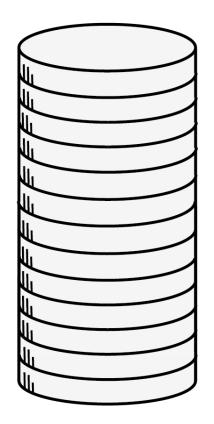
Example	- Gra
Half-day K	1.3
Full-day K	1.5
1 <sup>st</sup> Grade	1.35
2 <sup>nd</sup> Grade	1.35
3 <sup>rd</sup> Grade	1.05
4-6 Grades	1.0
7-12 Grades	1.2
Out-of-home	1.5

## **District need**





### **District need**



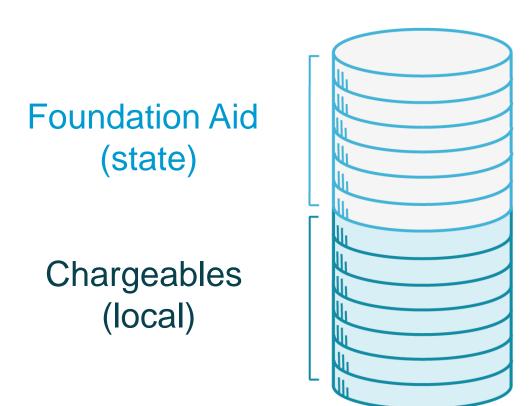
Aid Factor (\$ per student) x Weighted Enrollment

## **District need**



## **Foundation Aid Calculation**



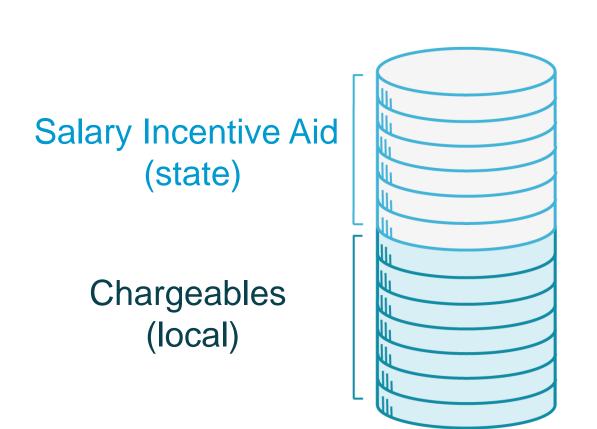


15 Local Mills 3 County Mills School Land **Gross Production** Motor Vehicle **REA Tax** 





## **Salary Incentive Aid Calculation**



**District need** 

20 Local Mills



B17004WX (W=WITHOUT) OKLAHOMA STATE DEPARTMENT OF EDUCATION

06/10/2019

STATE AID ALLOCATION 2018-2019 TENTATIVE FINAL STATE ALLOCATION

COUNTY: 72 TULSA DISTRICT: 1001 TULSA

FOUNDATION AID:

FOUNDATION WEIGHTED ADM (64,205.01) X FOUNDATION AID FACTOR (\$1,756.76) =

\$112,792,793.37

LESS CHARGEABLES: AD VALOREM CHARGEABLE* \$40,882,096.59 *increased millage due to personal property tax adjustment COUNTY 4 MILL LEVY (0.75000) X (\$8,866,334) 6,649,750.50 SCHOOL LAND EARNINGS 6,208,218.00 GROSS PRODUCTION 24,866.00 MOTOR VEHICLE 15,245,255.00 REA TAX 10,797.00 TOTAL CHARGEABLES NET FOUNDATION AID (ZERO IF LESS THAN ZERO)	<u>69,020,983.(</u> \$43,771,810.(
TRANSPORTATION:	
REGULAR A.D.H.(12,218.00) X PER CAPITA (\$33.00) X TRANSPORTATION FACTOR (1.39) =	560,440.0
SALARY INCENTIVE AID:	
1: INC. AID GUARANTEE FACTOR (83.95) X	
INC. WEIGHTED ADM (64,205.01) = \$5,390,010.5895 2: ADJUSTED DISTRICT VALUATION	
(\$2,547,031,550) / 1000 = 2,547,031.5500	
3: #1 - #2 = \$2,842,979.0395	
4: #3 X INCENTIVE MILLS (20.0) =	56,859,581.0

BASIC FORMULA

\$101,191,831.00

<u>.09</u> .00

.00

.00



B17004WX (W=WITHOUT) OKLAHOMA STATE DEPARTMENT OF EDUCATION

06/10/2019

STATE AID ALLOCATION 2018-2019 TENTATIVE FINAL STATE ALLOCATION

COUNTY: 72 TULSA DISTRICT: 1001 TULSA

FOUNDATION AID:

FOUNDATION WEIGHTED ADM (64,205.01) X FOUNDATION AID FACTOR (\$1,756.76) =

\$112,792,793.37

69,020,983.09 \$43,771,810.00

LESS CHARGEABLES: AD VALOREM CHARGEABLE\* \$40,882,096.59 \*increased millage due to personal property tax adjustment COUNTY 4 MILL LEVY (0.75000) X (\$8,866,334) 6,649,750.50 SCHOOL LAND EARNINGS 6,208,218.00 GROSS PRODUCTION 24,866.00 MOTOR VEHICLE 15,245,255.00 REA TAX 10,797.00 TOTAL CHARGEABLES NET FOUNDATION AID (ZERO IF LESS THAN ZERO)

TRANSPORTATION:

REGULAR A.D.H. (12,218.00) X PER CAPITA (\$33.00) X TRANSPORTATION FACTOR (1.39) =

SALARY INCENTIVE AID:


1:	INC. A	AID GUARANTEE FACTOR (83.95) X	
	]	NC. WEIGHTED ADM (64,205.01) =	\$5,390,010.5895
2:	ADJUSI	ED DISTRICT VALUATION	
		(\$2,547,031,550) / 1000 =	2, <u>547,031.5500</u>
3:	#1 -	#2 =	\$2,842,919.0395
4:	#3 X	INCENTIVE MILLS (20.0) =	

Total

Salary Incentive Aid 56,859,581.00

\$101,191,831.00

BASIC FORMULA



Foundation Aid

- In general, Oklahoma has a very good formula •
  - Clear
  - Fair
  - Based on needs of students
- The foundation is strong but has been around since the early 80s. There are several areas that could use attention.
- Two of those:
  - Salary incentive aid
  - The bilingual student characteristic





- Salary Incentive Aid
  - Does not fully account for local resources
  - No longer serves its original purpose

**Recommendation: Remove and direct funding into Foundation Aid** 

- "Bilingual" identification
  - Is literally what it says
  - Does not indicate need—being bilingual is a positive

**Recommendation: Replace "bilingual" with "English-language** learner"

## **Formula Updates**



# edbuild